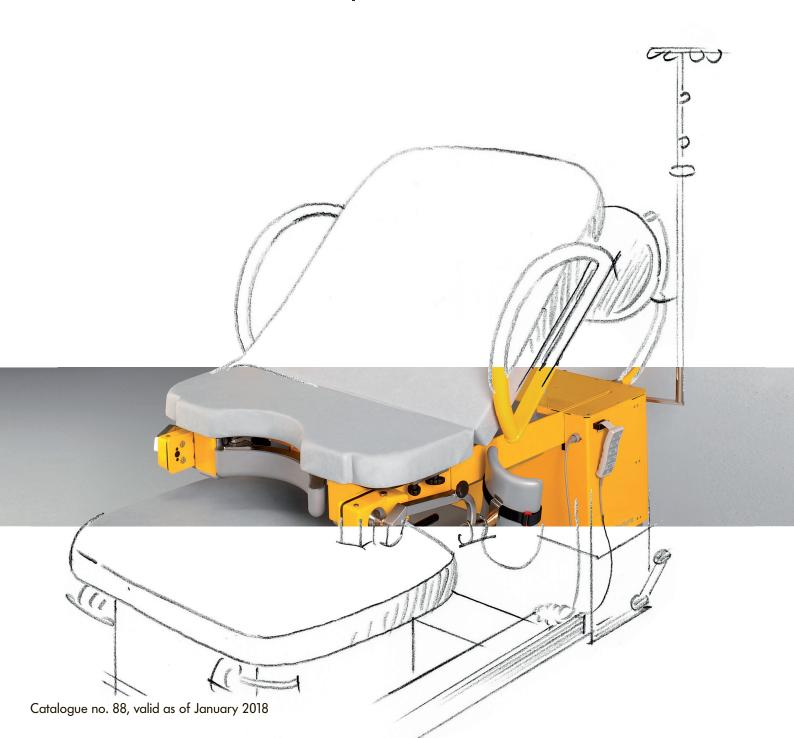



# Partura® The SCHMITZ delivery table comfortable and safe delivery – with focus on preventive obstetrics





The delivery table is designed in such a way as to offer maximum freedom of movement to the expectant mother during the first stage of labour and the expulsion period. It may be adjusted infinitely with a hand control. The expectant mother can adjust the table herself to suit her individual needs. The pleasantly padded lying surface is large enough to allow active support by the partner. The midwife may use the foot section as a seat.

In modern-day hospital care, great emphasis is placed on patient satisfaction as well as safe medical treatment.

The delivery table manufactured by SCHMITZ meets all requirements:

It combines an attractive design with great comfort for the expectant mother and optimum working conditions for the obstetrics team. The closed, smooth covering and the padded areas are easy to clean and disinfect.

If required, the table may be adjusted in just a few steps to allow rapid surgical intervention.

The delivery table for a safe and gentle birth.

First stage of labour, table in lowest position (64 cm) to alternate between relaxation and movement, the low table height facilitates getting up and down from the table





Second stage of birth in vertical position with partner, the woman may lean against her partner, bodily contact

Birth in lithotomy position, classical position





Birth in crouching position, optimization of the birth axis, maximum kyphosis, perineum is relieved

Birth in Trendelenburg position in shoulder dystocia, surgical interventions or manual expulsion



Birth in crouching position with partner, who can lift the woman slightly when the head emerges, bodily contact

First stage of labour and/or transitional stage in knee-elbow position in cases of urge to bear down prior to full dilatation of the cervical os and in intrauterine asphyxia





Surgical delivery, forceps delivery or vacuum extraction, manual expulsion in breech presentation post partum to care for the perineum, in manual removal of the placenta

Birth in knee-elbow position, for multiparas with a previous epidural to relieve the perineum and with particularly large children



Caesarean section in delivery room in case of absolute indication

Post partum, with birth in knee-elbow position, the woman does not have to turn around after delivery and can simply sit back





Shock position in prolapse of the cord or circulatory collapse

Second stage of labour in vertical position, comfortable sitting position; the recess in the mattress means that no pressure is applied to the perineum. The woman does not require a partner, manual expulsion possible in breech presentation





Leg elevation for relaxation

# Delivery table Partura® Perfectly equipped

## Delivery table Partura 140.1010.0

- The foot section can be separated from the main section – for better access for midwife and doctor – foot section may also be used as a seat or storage.
- Parallel and separate electromotive height adjustment of main and foot section.
- Easy cleaning and disinfection thanks to closed, smooth surfaces, detachable upholsteries.
- Mobile by means of swivel castors – central braking system.
- 22 standard colours for an attractive colour design.
- Manifold possibilities of adjustment, high stability and a lot of space for all different labour-facilitating positions – also involving the partner.
- Electric adjustments by means of 2 hand control units.
- Softstart function of all bed movements.
- Multifunctional back rest, insertable at main and foot section.
- Leg supports with ball and socket joint for a fast adjustment out of park into use position.
- Operational reliability at temporary power failure thanks to integrated batteries.











Powder-coated finish:
1. colour – signal yellow RAL 1003
2. colour – grey aluminium RAL 9007



Easy and fast storing of leg supports under the top or swinging-back, if required.

Back rest may also be attached at the foot section.

3
If not required, handles may stored at the head end of main section.

Main switch, potential equalization, battery indicator, socket acc. to IEC 60230 C13.

 $5\,$  Infusion rod may be attached at the head or on the left or right-hand side.

6 Handgrips for an easy movement of foot section. Fixing lever for looking of foot section.

7
Two hand controls with helix cable, situated left and right hand at main section.

### **Accessories:**

8
Cushion 104.6010.0
to support the back

**Fitted cover 104.6020.0** for two-part-pad, white, may be washed up to 95° C

Supporting bar 104.6030.0 to stabilize the shoulder girdle, powder-coated steel tube, tiltable and height adjustable, with two s/s swivel-type clamps, mounting on side rails

Handles (pair) 104.6040.0 detachable, powder coated steel tube, attachment to back section, s/s clamp

17 **Rinsing basin 104.6050.0** made of stainless steel, 355 x 325 x 100 mm (L x W x D)

12 Foot supports (pair) 104.6060.0 stainless steel attachment, foot plates of plastic material, grey

















# Delivery table Partura® **C€**

### **Standard equipment**

Partura delivery table, model no. 140.1010.0.

Main section featuring seat and back, foot section; on casters, central locking device.

Main and foot sections may be separated. The foot section may be pushed under the main section, four locking positions.

Seat section features a recess of 150 mm radius.

Two-part pad for main section and foot section made of highly elastic coated foam, moisture repellent and secured against slipping.

1 two-part cover, white, may be washed up to 95 °C.

Casing and frame made of powder coated sheet steel, available colours on our colour chart.

Back rest may be attached at the head or foot end, with imitation leather covering in stone grey 96.

Two Göpel-type leg supports, stainless steel 18/10, integral foam pad in light grey, height adjustable. Two rotating joints to attach the leg supports. Quick changing of leg supports e. g. from parking position to shock position.

Two handles, stainless steel 18/10, integral foam in silver-grey, may be attached at the sides.

Infusion rod with 4 hooks, stainless steel 18/10, may be attached at the head and near the handles, height adjustable.

Back support near the seat recess, semi-circular, integral foam light grey, for birth in squatting position. Two hand controls with helix cable, left and right of the main section, for infinite adjustment driven by an electric motor.

- Height of main section adjustable
- Back section adjustable
- Seat section adjustable
- Inclination of top (shock position)
- Height of foot section adjustable (in connection with main section)

The integrated emergency power supply guarantees security in case of short-term power failure.

# **Technical specifications**Height of main section adjustable

from 645 - 925 mm Height of foot section adjustable from 460 - 925 mm (only in connection with main section) External dimensions of delivery table with back rest 2330 (L) x 1015 (W) mm Padded top 1950 (L) x 950 (W) mm Length of mattress on back rest 890 mm Length of mattress on seat section 350 mm Length of mattress on foot section 695 mm Mattress thickness 80 mm Angle of inclination of top 0-12° (shock position) 0-78° Adjusting angle of back section 0-27° Adjusting angle of seat section Safe working load (main section) 220 kg Safe working load

135 kg

110 kg

265 kg

375 kg

50 Hz

230 V AČ

max. 0.76 KW

### Colours

(foot section)

Total weight

Frequency

Supply voltage

Protection class I

Weight foot section

Weight main section

Power consumption

Two-part pad for main section and foot section: stone grey 96
Back rest pad: stone grey 96
Leg supports, handles and back support: integral foam light grey.
Sheet steel parts: powder coated acc. to colour chart.

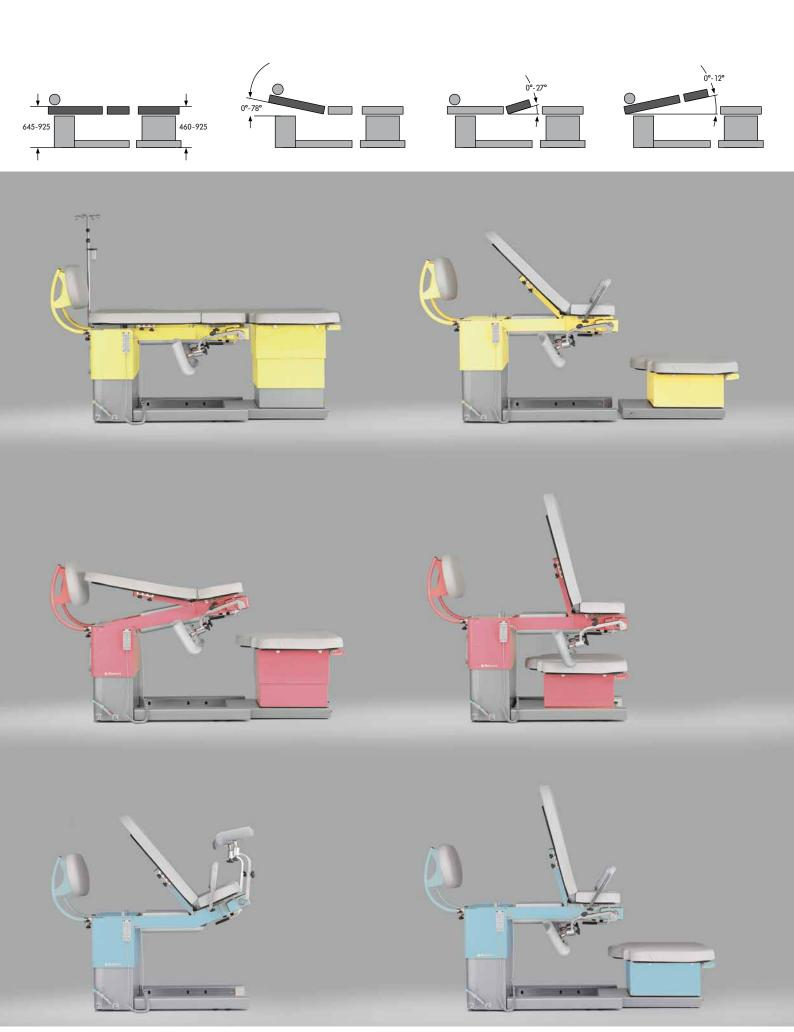
# pure white RAL 9010 alabaster grey RAL 0007500\* light grey RAL 7035 anthracite grey RAL 7016 jet black RAL 9005 white aluminium RAL 9006 grey aluminium RAL 9007 colza yellow RAL 1009050\* signal yellow RAL 1003 pastel orange RAL 2003 light ivory RAL 1015 sahara beige RAL 0607030\* antique pink RAL 3014 heather violet RAL 4003 vermilion RAL 2002 light green RAL 6027 lemon green RAL 1008060\* leaf green RAL 1206050\* white blue RAL 2408015\* light blue RAL 2606030\* sapphire blue RAL 5003

\* RAL shades

**Powder coated finishes** 

grey white RAL 9002

4





SCHMITZ u. Söhne GmbH & Co. KG

P. O. Box 14 61 58734 Wickede (Ruhr) Germany (postal address) Zum Ostenfeld 29 58739 Wickede (Ruhr) Germany (visiting address) T +49 (0)2377 84 0 F +49 (0)2377 84 135 www.schmitz-soehne.com export@schmitz-soehne.de

Technical service, hotline: T +49 (0)2377 84 549 F +49 (0)2377 84 210

All articles including corresponding accessories marked with the CE label meet the standards for medical devices acc. to MPG and the EC regulation 93/42/EEC.

service@schmitz-soehne.de

CE


The products may only be used for their intended purpose of use. Please also observe our operating manual!

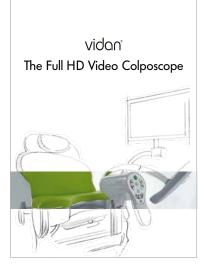



f/schmitz.soehne



Information on our establishments worldwide can be found on our website.







Our goods and services are to be understood ex works. Deliveries are effected via our authorized partners or branch offices. The company reserves the right to alter the design, construction, dimensions and finish of its products without notice. All relevant dimensions and weights are to be understood as approximate information/data. Due to technical reasons colour deviations are possible. The articles shown in this catalogue are not authorized for sale in the United States. SCHMITZ Catalogue No. 88, 01.2018 GB Nominal charge 3.00 Euro.