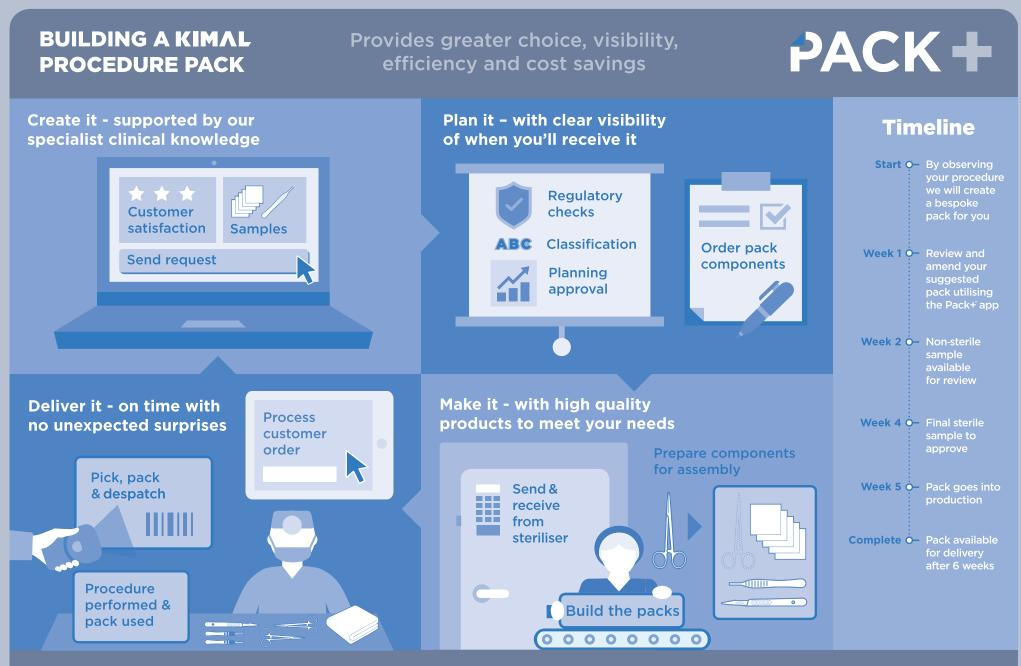
MORE PRODUCTS MORE POSSIBILITIES MORE PROFIT

CREATING KIMAL SPECIALITY PACKS



Internal use only



Delivered with the Kimal Commitment



CONTENTS

| WHY KIMAL? 4 | 4 SYRINGES | 20 |
|----------------------------|--------------------|----|
| SPECIALITY PROCEDURE PACKS | 5 NEEDLES | 22 |
| GETTING THE BASICS RIGHT | 5 BOWLS | 24 |
| TROLLEY COVERS 8 | 3 SKIN PREPARATION | 25 |
| GOWNS AND TOWELS 10 | SWABS | 26 |
| CUSTOMISED DRAPES 12 | 2 LABELS | 27 |
| MANIFOLDS AND LINES 14 | 4 TRAYS | 28 |
| WASTE MANAGEMENT 16 | 5 EQUIPMENT COVERS | 29 |
| SHARPS DISPOSAL 18 | 3 NOTES | 30 |

WHY KIMAL?

Our mission is to be a;

SPECIALITY PROCEDURE PACK MANUFACTURER DRIVEN BY OUR CUSTOMERS' NEEDS.

We are not a generic pack producer.

WHAT DOES THIS MEAN?

That we should differentiate our product offering by creating value added customised solutions tailored to our customers' needs.

SPECIALITY PROCEDURE PACKS

A Pack+ procedure pack is designed to provide the single use and consumable products for a specific procedure in a single package, the contents of which are specified by the user and can be hospital or clinic specific.

With over 3,000 components to choose from we have many specialised products to create a truly customised procedural solution.

When creating a pack for a customer it's important that we use our expertise to build a solution with our customers and they don't simply tell us what to include. It is essential, therefore, that you attend the procedure with the customer in order to fully understand their needs.

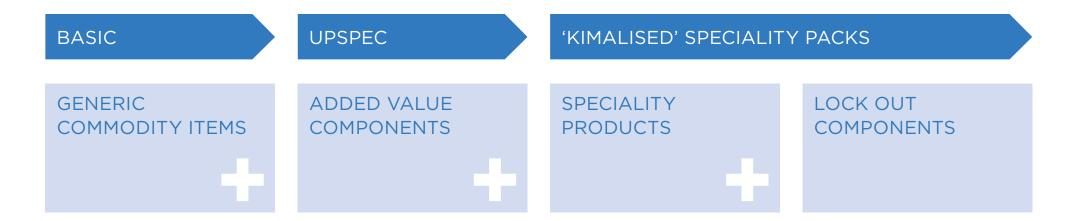
We have a core range of superior product solutions that provide opportunity to upspec existing or competitor generic packs.



IT'S IMPORTANT TO GET THE BASICS RIGHT

Whilst we have over 3,000 components to choose from it is important that you select from commonly used or cost-effective items to ensure that you create the optimum solution for your customer, whilst also ensuring we give yourselves the best possible opportunity to win new business. Using the information in this booklet and information also available to you through Perform and the Pack+ App will ensure that you always select the correct commonly used items.

Once you have the basic and core components correct you can then focus on opportunities to Upspec and create Kimal speciality packs.



DELIVER ON TIME Kimal recognise the importance of delivering on time, every time, in full. Through our 50 Years' experience we have developed core skills which have enabled us to work with our customers and actively manage the challenges of fluctuating demand through forecasted monthly

SPECIALIST CLINICAL KNOWLEDGE

Our team of Clinical Specialists and a customer focussed sales team are dedicated to understanding the needs of clinicians and will support you in improving efficiencies in your department.

Our **commitment** to your **patient**

KIMAL COMMITMENT

NO UNEXPECTED SURPRISES

We will work with you to deliver a customised procedure pack to your requirements. You will receive what you ask for and if anything changes, we will notify you first.

AWARD-WINNING CUSTOMER SERVICE

The customer is our number one priority and we are committed to consistently delivering high standards of customer care globally. It is this philosophy which has led to us to achieve the European Supply Chain Excellence Award for Customer Service in conjunction with an NHS Trust.



INNOVATIVE, HIGH QUALITY PRODUCTS TO MEET YOUR NEEDS

We work with our manufacturers to deliver quality products which will withstand the demands of the procedure.

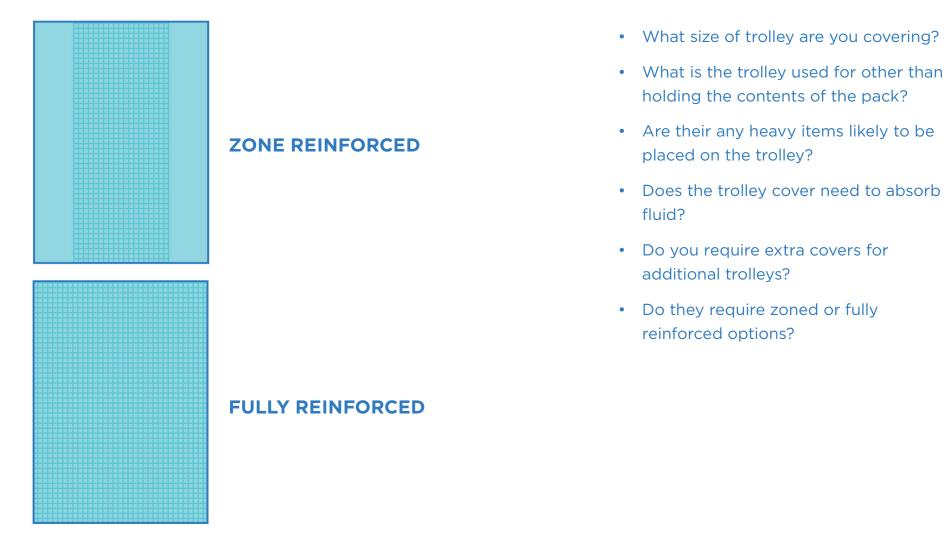
TROLLEY COVERS

As an integral part of any pack the trolley cover provides a sterile field upon which to set up all other components, whilst also securing the contents of the pack itself.

| DESCRIPTION | PRODUCT CODE | PREFERRED |
|----------------------|--------------|-----------|
| 140 X 210 BLUE | 8360LONG/CN | YES |
| 140 X 140 | 8360/CN | YES |
| 140 X 175 | 8360BLUE/CN | YES |
| 100 X 140 | 8368 | YES |
| 140 X 210 HEAVY DUTY | 89009 | |
| 140 X 175 REINFORCED | 83602 | |
| 140 X 280 REINFORCED | 83603 | |
| 200 X 300 REINFORCED | V108-051-08 | |
| 140 X 210 REINFORCED | 83601 | YES |
| 150 X 200 REINFORCED | S-51715 | |

TROLLEY COVERS

OPTIONS AVAILABLE



GOWNS AND TOWELS

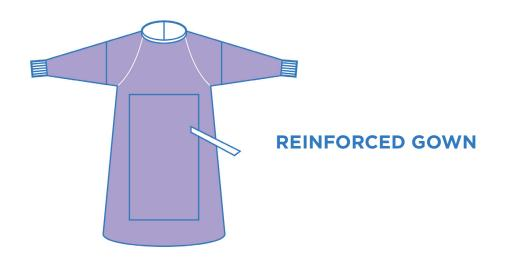
Gowns are an important part of your pack and vital to get right. Many Clinicians will have a preference of gown type and design, so it's important you understand the alternative and suitable options to recommend.

| DESCRIPTION | PRODUCT CODE | PREFERRED |
|--------------------------|---------------------------|-----------|
| SMS LARGE | SGL | YES |
| SMS XL | SGXL | YES |
| SMS XL | 8382BLUE/ VELCRO/XLONG | |
| SPUNLACE LARGE, 135CM | S-350033 | |
| SPUNLACE XL, 145CM | S-350043 | |
| SPUNLACE LARGE, 130CM | 8380 | YES |
| SPUNLACE XLARGE, 145CM | 8382 | YES |
| SMS LARGE REINFORCED | SGLR | YES |
| SMS XLARGE REINFORCED | SGXLR | YES |
| IMPERVIOUS REINFORCED | 84577 | |
| COTTON BLUE 58 X 44 | 8422 | YES |
| BLUE 50 X 50 | 8415BLUE | YES |
| PAPER HAND TOWEL 57 X 33 | 8404 | YES |
| WHITE 50 X 50 | 8415 | YES |

GOWNS AND TOWELS

OPTIONS AVAILABLE





- What properties do you want from a gown?
- Is there a large amount of fluid produced during the procedure?
- Do you have a preference for the type of fabric?
- Are you aware that spunlace is more expensive than SMS?
- How many hand towels would you like?
- How would you like the gowns and towels to be packed?

CUSTOMISED DRAPES

The SurgiGuard® range comprises a selection of materials and configurations to choose from. The opportunity to fully customise a draping platform is available to customers who have a specific preference or requirement.

| DESCRIPTION | PRODUCT CODE | PREFERRED |
|-------------------------------|--------------|-----------|
| RADIAL 240 X 330 4F OW 3PLY | 8403301 | YES |
| RADIAL 345 X 240 4F 2W 3PLY | 8423451 | YES |
| RADIAL 225 X 305 4F 0W | 50202406 | YES |
| RADIAL 240 X 345 2W 4F SMS | 8423452/B | YES |
| RADIAL 240 X 345 4F 2W 2PLY | 50205211 | YES |
| RADIAL 256 X 345 4F 2W SMS | V502-033-14 | |
| PACING 220X 330 2F 2W SMS | V502-039-08 | |
| PACING SMS SET (200 X 270 1F) | P504-004 | YES |
| PACING 270 X 350 1F SMS | V502-009-14 | |
| FEMORAL 220 X 360 2W 2F SMS | 8223602/B | YES |
| FEMORAL 220 X 360 2F 1W SMS | V502-029-07 | |
| FEMORAL 200 X 330 2F 1W 3PLY | 8213301 | YES |
| FEMORAL 220 X 330 2F 2W 3PLY | 8223301 | YES |
| FEMORAL 250 X 390 2F 2W 3PLY | 50101106 | YES |
| FEMORAL 250 X 350 2F 2W 2PLY | V502-031-13 | |
| FEMORAL 200 X 330 2F 2W SMS | 8223302/B | YES |
| FEMORAL 200 X 330 2F 1W 3PLY | 8213301 | YES |
| FEMORAL 200 X 330 2F OW 3PLY | 8203301 | YES |
| EP 200 X 370 3F 2PLY | V502-003-16 | |

CUSTOMISED DRAPES

WHICH FABRIC TO CHOOSE?





2 ply



3 ply

LAMINATE

- Items can be placed on drape without causing strikethrough
- Fully impervious reducing risk of strikethrough
- Ideal for lengthy or 'bloody' procedures
- Absorbent & stays wet
- Molnlykce[®] customers

QUESTIONS TO ASK

- What type and length of procedure is the drape for?
- Do you know the size you require? What length and width?
- What fenestrations do you need?
- Size and location? Do you require adhesive or incise?
- Do you require windows? If so which side or where?
- Does the drape need an absorbent area?



Repellent for strikethrough protection

- Cost-effective
- More breathable
- Drapable

SMS

- Ideal for short or minimally invasive procedures
- KC customers •

MANIFOLDS & LINES

The hub of the fluid management system, managing the flow of contrast, saline and waste and allowing access to vascular pressures. A manifold can be supplied on its own or as part of a kit including fluid/contrast/ manometer pressure line.

| DESCRIPTION | PRODUCT CODE | PREFERRED |
|-------------------------------------|--------------|-----------|
| MANIFOLD.2 PORT RIGHT ON HALF | 10001/HALF | |
| MANIFOLD 2 PORT R OFF HALF 250 PSI | 10003/HALF | |
| MANIFOLD.2 PORT L OFF HALF 250PSI | 10004/HALF | |
| MANIFOLD 3PORT RIGHT ON HALF 250PSI | 10007/HALF | |
| MANIFOLD 3 PORT R OFF HALF 250PSI | 10009/HALF | |
| MANIFOLD 3V RH/OF 200 RH STR OFF | 10009/NAM | |
| MANIFOLD 2 VALVE RIGHT PORT OFF | 80038200/DE | YES |
| MANIFOLD 2 PORT ON | 80038202/DE | YES |
| MANIFOLD 3 PORT | 80038301/DE | YES |
| MANIFOLD 3 PORT ON | 80038303/DE | YES |
| MANIFOLD 2 PORT HP RIGHT PORT OFF | 80037200/DE | |
| MANIFOLD 3 PORT HP RIGHT PORT OFF | 80037301/DE | |
| MANIFOLD 3 PORT HP RIGHT OFF HALF | 10109/HALF | |

MANIFOLD KITS

| DESCRIPTION | PRODUCT CODE | PREFERRED |
|---|----------------|-----------|
| STANDARD 2 PORT MANIFOLD KIT - VENTED SPIKE | 8/NN/656608725 | YES |
| STANDARD 2 PORT MANIFOLD KIT - SQUEEZE | 8/NN/656608724 | YES |
| RE-USEABLE SPIKE - FOR USE WITH SQUEEZE | H965904000391 | YES |

MANIFOLDS & LINES

LINES & CONTRAST DELIVERY

| DESCRIPTION | PRODUCT CODE | PREFERRED |
|--|--------------|-----------|
| 100CM MANOMETER LINE PLAIN | 100MANFC/NS | YES |
| 100CM MANOMETER LINE RED | 100MANFR/NS | |
| 100CM MANOMETER LINE BLUE | 100MANFB/NS | |
| VENTED SPIKE LINE - CONTRAST - 180CM | 9865 | YES |
| VENTED CHAMBER LINE - CONTRAST - 180CM | 9860 | YES |
| NON-VENTED CHAMBER LINE - CONTRAST - 180CM | 9860 | YES |
| NON-RETURN VALVE | 3191 | YES |

- What type of manifold do you currently use? 2 port, 3 port, left hand, right hand, on/off?
- What length of manometer/pressure/ contrast line would you need?
- What length of manometer line is needed with which connection and is it required to be plain or blue/red stripe?
- What type of drip chamber and spike is needed, vented/non-vented or contrast/flush line?
- Which lines do you require to be attached to which port of the manifold?
- What length of high pressure catheter extension is needed?

WASTE MANAGEMENT

Depending on current practice a customer may select from a wide range of options to safely dispose of contaminated waste fluid during the procedure.

| DESCRIPTION | PRODUCT CODE | PREFERRED |
|---|----------------|-----------|
| BAG DRAINAGE 2000ML | 0972/A | YES |
| FLUID SAFE BAG (K62/FCB) | 0972/A + 3191 | YES |
| CONTRAST GIVING SET / NEEDLE FREE (K90/36) | 0972/A + 0040 | YES |
| KIMAL FLUID COLLECTION DEVICE, LIDDED BOWEL WITH SOLIDIFIER | 8543/FCD | YES |
| NAMIC PROTECTION STATION | 8/NN/64000934 | YES |
| NAMIC PROTECTION STATION PLUS | 8/NN/656206817 | YES |
| NAMIC PROTECTION STATION WITH DRAPE CLIP | 8/NN/656608747 | YES |

WASTE MANAGEMENT

OPTIONS AVAILABLE



FLUID COLLECTION DEVICE



- How do you dispose of fluid waste currently?
- How often do you see open bowls splash back or spill?
- What potential risks are you aware of that are posed by contaminated waste?
- What benefits do you think using a closed system would bring?

SHARPS DISPOSAL

All procedures involve the use of needles, scalpels or blades that need to be safely disposed of. Needle stick injury is a risk faced by all healthcare workers who come into contact with these items. The method of disposal in each hospital may differ, dependant upon local policy and protocol or just outdated practice.

| DESCRIPTION | PRODUCT CODE | PREFERRED |
|--|--------------|-----------|
| NEEDLE COUNTER FOAM MAGNET RED | 8623 | YES |
| NEEDLE CONTAINMENT DEVICE, KIMAL SOLUTIONS | 8538/NCD | YES |
| NEEDLE COUNTER 20-COUNT DOUBLE MAGNET RED | 85069 | |
| NEEDLE COUNTER 40-COUNTFOAM MAGNET YELLOW | 84982 | |
| NEEDLE COUNTER SHARPS CONTAINER BOX LARGE YELLOW | 8543 | |
| NEEDLE COUNTER SHARPS CONTAINER BOX MEDIUM YELLOW | 8/ASPEN/3 | YES |
| NEEDLE COUNTER SHARPS PAD PURPLE TURTLE | 8519 | YES |
| NEED COUNTER SHARPS PAD ADHESIVE AND FOAM, CARD | 8525 | YES |

SHARPS DISPOSAL

OPTIONS AVAILABLE



NEEDLE CONTAINMENT DEVICE

Image: sharps BISPOSAL 9 10 10 10 10 10 10 10 10 10 10 10 10

CLOSED CONTAINERS

- How do you dispose of sharps currently?
- How many needles/blades do you use?
- How do you keep track of the number of needles used during a procedure?
- Have you seen needles get lost or dropped? How often does this occur?
- Has anyone you know experienced a needle stick injury? What are the risks you think this may carry?
- How is current practice safeguarding yourself or colleagues?

SYRINGES

Syringes are used for a variety of things during any procedure including drawing up fluid or drugs and administering contrast.

| DESCRIPTION | PRODUCT CODE | PREFERRED |
|---|--------------|-----------|
| BD SYRINGE 1ML, LUER LOCK | 6801/BD | |
| BD SYRINGE 1ML, LUER SLIP | 6901/BD | |
| SYRINGE 2ML, LUER LOCK | 6802/TER | |
| SYRINGE 2ML, LUER SLIP | 6902 | |
| SYRINGE 3ML, LUER LOCK | 6803 | YES |
| SYRINGE 5ML, LUER SLIP | 6905 | YES |
| BD SYRINGE 5ML, LUER SLIP | 6905/BD | |
| SYRINGE 5ML, LUER LOCK | 6805 | YES |
| BD SYRINGE 5ML, LUER LOCK | 6805/BD | |
| BD SYRINGE 10ML, LUER LOCK | 6810/BD | YES |
| SYRINGE 10ML, LUER LOCK | 6810 | |
| BD SYRINGE 10ML, LUER SLIP | 6910/BD | YES |
| SYRINGE 10ML, LUER SLIP | 6910 | YES |
| BD SYRINGE 20ML, LUER LOCK | 6820/BD | YES |
| SYRINGE 20ML, LUER LOCK | 6820 | YES |
| BD SYRINGE 20ML, LUER SLIP | 6920/BD | |
| SYRINGE 20ML, LUER SLIP | 6920 | YES |
| SYRINGE 30ML, LUER LOCK | 6830 | |
| SYRINGE 10ML PP, LUER LOCK, DRUG SAFETY BLUE | 6771BLUE | |
| SYRINGE 10ML PP, LUER LOCK, DRUG SAFETY GREEN | 6771GREEN | |
| SYRINGE 10ML PP, LUER LOCK, DRUG SAFETY RED | 6771RED | |

SYRINGES

| DESCRIPTION | PRODUCT CODE | PREFERRED |
|--|--------------|-----------|
| SYRINGE 10ML PC, LUER LOCK PLUNGER BUE | 80505103/A | YES |
| SYRINGE 12ML PC, LUER LOCK CONTOL 3 RINGS | 80087007/A | YES |
| SYRINGE 10ML PC, LUER LOCK CONTROL 3 RINGS ROTATING ADAPTER | 6575/NAM | YES |
| SYRINGE 10ML PC, CONTROL | 6590 | YES |
| SYRINGE 10ML PC, LUER LOCK WHITE | 6610/DMC | YES |
| SYRINGE 10ML PC, LUER LOCK GREEN | 6610/DMC/G | YES |
| SYRINGE 10ML PC, LUER LOCK RED | 6610/DMC/R | YES |
| SYRINGE 10ML PC, LUER LOCK BLUE | 6610/DMC/B | YES |
| SYRINGE 10ML PC, LUER LOCK CONTROL PLUNGER | 80095107/DE | |
| SYRINGE 10ML PC, LUER LOCK CARDIO CONTROL | 6590 | |

- What aspect of the procedure do you need syringes for?
- Drawing up or administering drugs? If so what volume/connection?
- Flushing/preparing products? If so what volume/connection?
- Administering contrast?
- Which handle/grip would you prepare?
- Will the syringe connect to a manifold?
- Would coloured syringes be useful to denote differing contents?

NEEDLES

Needles are required either to draw up or administer medication or facilitate the placement of wires during a procedure. For each requirement the gauge, length and type may vary.

| DESCRIPTION | PRODUCT CODE | PREFERRED |
|--------------------------------|--------------|-----------|
| NEEDLE 14G X 8CM GREEN | 6526 | YES |
| NEEDLE 18G X 50MM HYPO PINK | 6517 | YES |
| NEEDLE 18G X 3.8CM HYPO PINK | 6527 | YES |
| NEEDLE 19G X 3.8CM HYPO BEIGE | 6528 | YES |
| NEEDLE 20G X 3.8CM HYPO YELLOW | 6530 | YES |
| NEEDLE 20G X 7CM HYPO | 6518 | YES |
| NEEDLE 21G X 3.8CM HYPO GREEN | 6531 | YES |
| NEEDLE 21G 5CM HYPO GREEN | 6539 | YES |
| NEEDLE 21G X 8CM GREEN | 6525 | YES |
| NEEDLE 22G X 32MM HYPO BLACK | 6523 | YES |
| NEEDLE 22G 4CM HYPO BLACK | 6532 | YES |
| NEEDLE 23G X 3CM HYPO BLUE | 6533 | YES |
| NEEDLE 25G X 5/8" HYPO ORANGE | 6535 | YES |
| NEEDLE 25G X 2.5CM HYPO ORANGE | 6536 | YES |

INTRODUCER NEEDLES

| DESCRIPTION | PRODUCT CODE | PREFERRED |
|--|--------------|-----------|
| NEEDLE 18G X 7CM SELDINGER | 6178 | |
| NEEDLE 18G X 7CM (70MM) INTRODUCER | 6180 | YES |
| NEEDLE 19G X 7CM SINGLE WALL | 6185 | |
| NEEDLE 18G X7CM SING WALL CORDIS A4 PINK | 6280 | YES |
| NEEDLE 19G X7CM SING WALL CORDIS A4 | 6281 | |
| SELDINGER NEEDLE 18G X 70MM | 6298/A | |

NEEDLES

SAFETY & DRAWING UP NEEDLES

| DESCRIPTION | PRODUCT CODE | PREFERRED |
|---|--------------|-----------|
| BD ECLIPSE SAFETY HYPODERMIC NEEDLE 18G X 1.5" | 6689 | |
| BD ECLIPSE SAFETY HYPODERMIC NEEDLE 25GX5/8" | 6693 | |
| BD ECLIPSE SAFETY HYPODERMIC NEEDLE 23G X 1.25" | 66018 | |
| MAGELLAN™ SAFETY HYPODERMIC NEEDLE 18G X 1 1/2" | 66001 | |
| MAGELLAN™ SAFETY HYPODERMIC NEEDLE 25G X 5/8″ | 66012 | |
| MAGELLAN™ SAFETY HYPODERMIC NEEDLE 23G X 1″ | 66011 | |
| DRAWING UP NEEDLE BLUNT | 8851 | YES |
| NEEDLE BD DRAWING UP | 8850 | |
| NEEDLE 19G X 3.8CM FILTER 5 MICRON | 6557 | |
| NEEDLE 18G X 4CM FILTER BLUNT BEVEL | 6603 | |
| NEEDLE 18G BLUNT FILL WITH 5 MICRON FILTER | 66027 | YES |

- What aspect of the procedure do you need needles for?
- Which gauge and length would you prefer?
- Do you currently or have you considered switching to safety needles?
- Are you using the introducer needle to puncture the radial or femoral artery?

BOWLS

Used to store fluid or components, the requirement for bowls may vary between procedures. The Kimal range contains all common sizes and colours required.

| DESCRIPTION | PRODUCT CODE | PREFERRED |
|---------------------------------|--------------|-----------|
| GALLIPOT 60ML | 36519084 | YES |
| 120ML GALLIPOT | 36519086 | YES |
| 500ML BLUE | 8581 | YES |
| 500ML CLEAR | 8581/CLEAR | YES |
| 250ML BLUE | 8498 | YES |
| 250ML CLEAR | 36519085 | YES |
| 1000ML BLUE | 8499 | YES |
| 1500ML BLUE | 8583 | YES |
| 6000ML BLUE | 8504 | YES |
| GUIDEWIRE BOWL, KIMAL SOLUTIONS | 8606 | YES |
| GUIDEWIRE BOWL 30CM RECTANGLE | 8607/DE | |

- Which fluids do you usually decant into separate bowls and how much?
- How do you distinguish between the contents of different bowls?
- How do you currently prepare and store wires or catheters during the procedure?

SKIN PREPARATION

The skin is cleaned prior to any procedure. The method of cleaning will depend on the procedure or customer protocol and will vary from the use of simple sponges to prefilled applicators.

| DESCRIPTION | PRODUCT CODE | PREFERRED |
|-----------------------------|--------------|-----------|
| SPONGE STICK 20CM YELLOW | 8555 | YES |
| FOAM CUBE PREP SPONGE 5 X 4 | 84581 | |
| SPONGE STICK LARGE 20CM | 8611 | |
| SPONGE STICK MEDIUM 15CM | 8554 | YES |

- How do you currently prepare the skin?
- Which solution do you use? In which container?
- Do you prefer sponge sticks or individual sponges?
- Do you require a sponge holder?
- How many would you usually use?

SWABS

Swabs are commonly used to clean or dry patient skin. The size, quantity and colour may vary depending on the use in each procedure.

| DESCRIPTION | PRODUCT CODE | PREFERRED |
|-----------------------------------|--------------|-----------|
| SWAB GAUZE 10 X 10 12PLY BLUE | 8353BLUE/1 | |
| SWAB GAUZE 10 X 10 12PLY TIED5 | 8320/5 | YES |
| SWAB GAUZE 10 X 10 32PLY | 8314/5 | |
| SWAB GAUZE 5 X 5 4PLY 5PACKS | 8336/5 | YES |
| SWAB GAUZE 7.5 X 7.5 12PLY | 8353/DE | |
| SWAB GAUZE 10 X 10 XR 12PLY 5PACK | 8325/5 | YES |
| SWAB GAUZE 30 X 30 XR 12PLY 5PACK | 8332/5 | |

- What do you use the swabs for?
- What size and how many would you need?
- How do you keep track of the number of swabs used?
- Does the procedure involve any surgical incision?

LABELS

Commonly used to label syringes or gallipots, labels help easily identify the medication or solution each contains. Labels are available as a sheet or pre-applied to syringes.

| DESCRIPTION | PRODUCT CODE | PREFERRED |
|---------------------------------|--------------|-----------|
| LABEL WATERPROOF 45 X 10 PURPLE | 1121PURPLE | |
| LABEL WATERPROOF 45 X 10 BLUE | 1121BLUE | |
| LABEL WATERPROOF 45 X 10 RED | 1121RED | |
| LABEL WATERPROOF 45 X 10 YELLOW | 1121YELLOW | |
| LABEL WATERPROOF 45 X 10 GREEN | 1121GREEN | |
| LABEL SET WATERPROOF | 1160/NEW | YES |
| LABEL WATERPROOF 45 X 10 BROWN | 1121BROWN | |
| LABEL WATERPROOF 45 X 10 WHITE | 1121WATER | |

- How do you currently identify the contents of syringes if using more than one?
- What medication/fluid will you use during the procedure?

TRAYS

A tray is generally used to form the base of a procedure pack and provide stability. Some trays may also be selected to specifically hold or protect products during the procedure or whilst in transit.

| DESCRIPTION | PRODUCT CODE | PREFERRED |
|-------------------------------|--------------|-----------|
| TRAY FULL DEEP 28 X 25 | 6019 | YES |
| TRAY HALF DEEP 24.5 X 13.5 | 6018 | YES |
| TRAY 17X 5 X 13.5 CLEAR | 6015 | YES |
| TRAY HALF SHALLOW 24.5 X 13.5 | 6017 | YES |
| TRAY DEEP 42 X 30 | 6023 | |

QUESTIONS TO ASK

• Do you currently use a tray to hold any products during the procedure?

EQUIPMENT COVERS

During the procedure to prevent cross contamination or de-sterilisation a number of pieces of equipment will be covered. The size and requirement for covers will vary depending on the equipment used in each lab.

| DESCRIPTION | PRODUCT CODE | PREFERRED |
|-------------------------------------|--------------|-----------|
| COVER FLUORO SMALL RED | 8099 | YES |
| COVER FLUORO MEDIUM BLUE | 8100 | YES |
| COVER FLUORO LARGE GREEN | 8101 | YES |
| COVER 102 X 102CM | 8111 | YES |
| COVER EQUIPMENT 76 (OPENING) X 91CM | 8252 | YES |
| COVER 100 X 75CM | 8257 | YES |

- What equipment do you need to cover during the procedure?
- Do you think your equipment adequately protected?

NOTES



